
Optimization of the Herringbone Type Micromixer Using Numerical Modelling and Validation By Measurements Eszter Tóth¹, Kristóf Iván¹, Péter Fürjes²



 ¹Pázmány Péter Catholic University - Faculty of Information Technology and Bionics, Práter str. 50/A, H-1083 Budapest, Hungary
²Research Centre for Natural Sciences, Institute for Technical Physics and Materials Science - HAS, MEMS Lab Konkoly Thege Miklós str. 29-33, H-1121 Budapest, Hungary



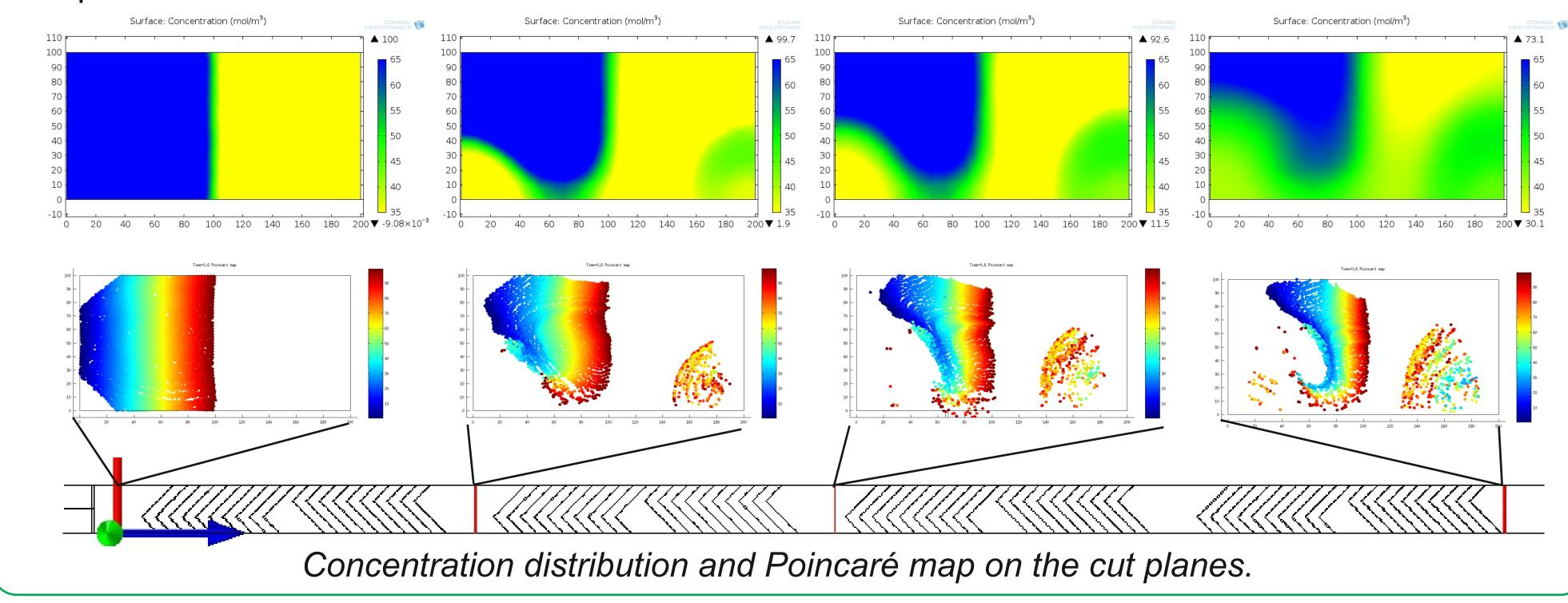


Abstract

One of the key features of Lab-On-a-Chip devices is sample preparation which includes the dilution and complete mixing of the analyte with reagents or adequate buffer solutions. The mixing possibilities are limited on microscale, since turbulent flow cannot occur due to dominant viscous forces. Chaotic advection can be considered as an ideal mixing method in microfluidic channels as the flows are laminar. Laminar Flow interface of COMSOL Multiphysics[®] was used to solve the velocity field of the micromixer to characterise fluid flow properties. Mixing by diffusion along the channel was modelled with Transport of Diluted Species interface. To avoid numerical diffusion and high computational cost we used the Particle Tracing Module to observe mixing at the level of particles. To optimize the mixing efficiency we conducted a parametric sweep on the thickness of the ridges. Modelled herringbone structures were fabricated in polydimethylsiloxane (PDMS) using multilayer technology and measured with dark field microscopy. Results agreed well with the measurement. Furthermore an optimal herring-bone structure was proposed for integration into a bioanalytical system.

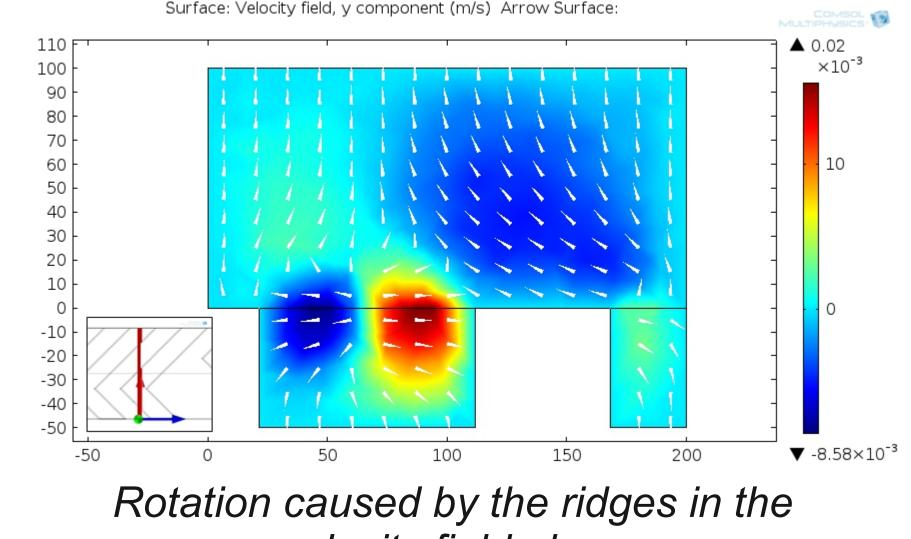
Concentration based model and particle based model

Mixing can be modelled well with concentration distribution. However, in the case of low available mesh resolution (due to high computational cost) numeric diffusion may be an issue. Modelling particles instead of concentration gives a better overall picture of the mixing. If we color the particles based on their initial position accross the channel we can visualise particle displacement relative to each other.



Flow characterisation

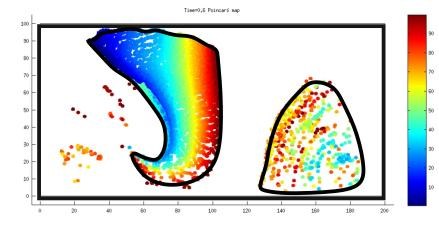
Herringbone structures act as anisotropic fluid resistances causing secondary (transversal) flow.



Optimization

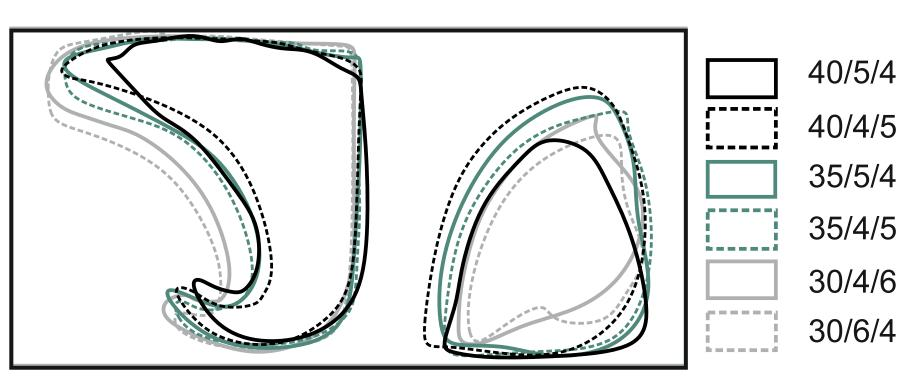
A parametric sweep on the number of herringbones per cycle, their width and the number of mixing cycles was conducted.

Modelling shows that mixing is more efficient with wider herringbones. More mixing cycles are more efficient than more herringbones in one cycle.



Outline of particles on the outlet.

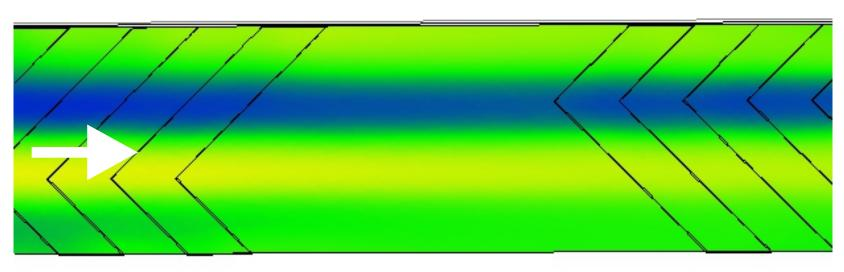
Herringbone width	#of Herringbones/cycle	#of cycles	
30 µm	4	6	30/4/6
30 µm	6	4	30/6/4
35 µm	4	5	35/4/5
35 µm	5	4	35/5/4
40 µm	4	5	40/4/5
40 µm	5	4	40/5/4



Outline of particles on the outlet. Widening of the mixed region is ovserable velocity field plane


Validation

Modelled micromixers were realised in PDMS and measured. Images were compared to the modeling result. *Model result*



Modeled concentracion in micromixer $\checkmark^{x} \checkmark -1.74$ $\checkmark^{1.74}$ $\checkmark^{1.74}$ $\checkmark^{1.74}$ \checkmark^{102}


Measurement



Conclusion

- Flow properties and mixing of the herringbone mixer were characterised by numeric modelling using the Laminar Flow, Transport of Diluted Species and Particle tracing physics of COMSOL Multiphysics.
- Concentration-based and particle-based approaches were compared.
- Further investigation of the Herringbone mixer was made using parametric sweep on the herringbone width and the number of herringbones per mixing cycle.
- The modelled mixers were realised and measured model results were validated.

Brigh field image of dye in micromixer



Dark field image of yeast cells in micromixer

Acknowledgements: The partial support of the National Innovation Office (NIH) via KMR-12-1-2012-0107, TAMOP - 4.2.1. / B-10 and TAMOP - 4.2.1. / B-11 projects, the Hungarian National Research Found (OTKA) via grant the MEDinPROT fellowship (recipient: Péter Fürjes) of the Hungarian Academy of Sciences are gratefully acknowledge K 108366.

Comsol Conference 2014, Cambridge



www.mems.hu - totes@digitus.itk.ppke.hu

Excerpt from the Proceedings of the 2014 COMSOL Conference in Cambridge